



Comfortable Nomad life



A sturdy wooden sliding door separates the children's and parents' bedrooms from each other and from the living room • 730 FKR | Chromo



A generous kitchen that spans the entire width of the vehicle, as well as the adjoining seating lounge, ensure perfect living comfort $\cdot\,490$ BLF | Ruby





Perfect for sitting together comfortably, and also for a relaxing sleep – the large U-shaped seating lounge in the front



Gourmet kitchen with illuminated kitchen rear panel



The large panoramic skylight with LED light lets both air and daylight into the vehicle

First class sleeping comfort



Two wide single beds ensure restful sleep and can be easily converted into a double bed • 460 EL | Chromo



The large double bed is easily accessible from three sides and can be pushed back during the day to create even more space • 650 RQT | Chromo

Spacious bathroom



Freshen up for the day ahead. In the bathroom you will find everything you need • 490 BLF | Champion



The open bathroom provides a lot of headroom • 490 EST | Ruby

COOKING

Large kitchen for those who appreciate "more"



Fresh ingredients can be stored in the large 137-litre fridge, which features a spacious door compartment that can accommodate wine bottles and water bottles (up to 1.5 litres). Indirect lighting below the kitchen worktop ensures a good view of the spacious drawers. Additional comfort feature: the standard hot water system



Spacious kitchen with practical pharmacy-style drawer, space for a coffee machine, as well as a 3-burner hob with electric ignition and illuminated kitchen rear panel • 520 ELT | Ruby



NOMAD Highlights

You can find the full specification for the NOMAD models in the separate technical information or at www.dethleffs.com/nomad

.....:



High-quality 3-burner gas hob with electric ignition



Designer overhead locker door – with clever handles for quick and easy opening



Flexible click spotlights and USB socket



AirPlus – perfect air circulation in the interior with rear ventilation of the overhead lockers and sideboards



Generous legroom is ensured thanks to the height-adjustable, single-column telescopic table



Perfect sleeping comfort thanks to seven-zone mattresses made of climate-regulating material



Making space: the clever rail system for small kitchen utensils is included as standard (depending on layout)



Powerful warm-air heating as standard (depending on layout)

Variety of choice







Ruby

Champion

Chromo



Noce Nagano



Further information is provided at: www.dethleffs.com/nomad or in the separate technical information

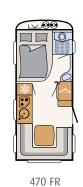




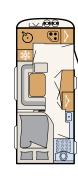


Riffled sides, White (standard)

460 EL 3 sleeping berths

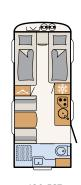


4 sleeping berths

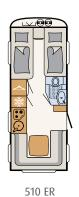


Smooth sides, White

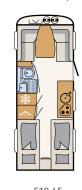
490 BLF 3 sleeping berths



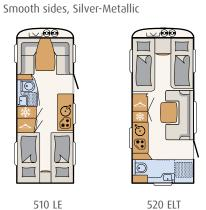
490 EST 3 sleeping berths



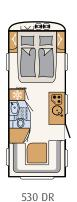
4 sleeping berths



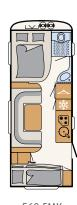
510 LE 4 sleeping berths



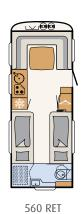
3 sleeping berths



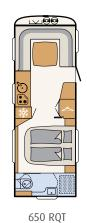
4 sleeping berths



560 FMK 6 sleeping berths



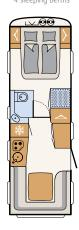
4 sleeping berths



4 sleeping berths



730 FKR 8 sleeping berths



760 DR 4 sleeping berths

The maximum number of berths is achieved with the converted seating lounge, the three-bunk-beds option as well as some additional options.